







Getting started with ASQ Online

Ages & Stages Questionnaire Onlinerev. 7.17.2024



What is Ages & Stages?



Ages & Stages Questionnaires[®], **Third Edition (ASQ**[®]-3) is a developmental screening tool that pinpoints developmental progress in children between the ages of one month to 5 ½ years.

Ages & Stages Social-Emotional, Second Edition (ASQ-SE2)

It is modeled after the ASQ®-3 and is tailored to identify and exclusively screen social and emotional behaviors. Only complete is there is a noted concern.



Screening vs. Assessment

Screening

A quick assessment that provides a snapshot of a child's overall development and behavior. Screening can include well-child health checks, immunizations, developmental screening, sensory screening, and behavioral screening. It can help identify concerns, ensure baseline data, and help parents support their children.

Assessment

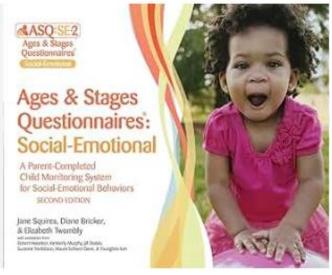
An ongoing process that provides information about a child's development over time. Assessment can be more comprehensive than screening and may include a series of tests or instruments that look at specific areas, such as educational needs or psychological functioning. Assessment can also include observation, which can help identify developmental concerns that weren't identified during screening.

(ECLKC)



The ASQ Kits







Why ASQ Online?



When you're aiming to screen nearly 3,500 students you need an efficient way to manage the workflow and keep track of all the data.

The system **automates everything** from questionnaire selection to scoring to screening reminders. With the automated programming interface (API) technology, we can synchronize our future electronic data system KITS with ASQ Online—no duplicate data entry needed.

Also, planning instruction becomes simpler.

Using ASQ online?

Through SC First Steps 4K, providers have access to an online system where parents and teachers can complete a developmental screening.

- Each teacher will have a login for <u>www.asqonline.com</u>
- The 4K Coach will have access to your account as a Reviewer.
- Teachers will create a classroom
- Send families the URL from ASQ Online for the caregiver to complete the questionnaire online.
- The teacher will be able to access resources, developmentally appropriate activities, and reports, to further support student development.
- Discuss any concerns with your 4K Coach

Did the parent complete a paper copy?

If yes, you may enter the screening results in ASQ Online using the short form.

Here's how to add screening using short form https://www.screencast.com/t/zoeUpgUUZdy

How to add classroom and caregiver video

(CLICK ON OR SCAN QR CODE FOR VIDEO)



The Goal

100%

Email to Parents



Ages & Stages Questionnaires®

Dear Parent/Caregiver:

Welcome to ASQ online! As part of your service with South Carolina First Steps 4K, we provide the Ages & Stages Questionnaires®, Third Edition (ASQ-3™), to help you keep track of your child's development. You will be asked to answer questions about some things your child can and cannot do. The questionnaire includes questions about your child's language, motor, cognitive, and social skills.

As a follow-up, your child's teacher will discuss the many resources we have available to encourage your child's development. We look forward to your participation in our program!

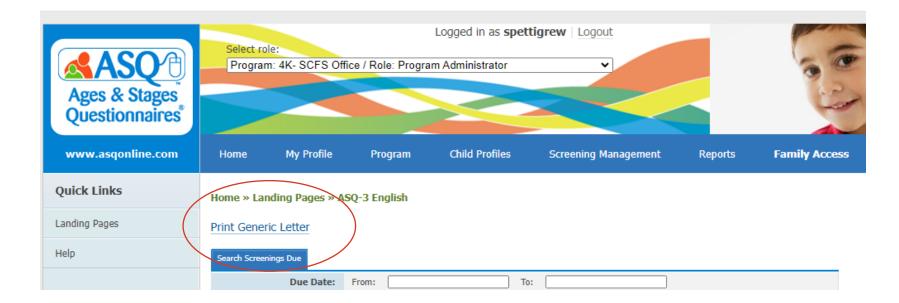
Because your child's first 5 years of life are so important, we want to help you provide the best start for your child. You've been invited to participate in the *Ages* & *Stages Questionnaires, Third Edition (ASQ-3)*, to help you keep track of your child's development. The questionnaire may be provided every 2-, 4- or 6-month period. You will be asked to answer questions about some things your child can and cannot do. The questionnaire includes questions about your child's communication, gross motor, fine motor, problem solving, and personal social skills.

Please enter your child's birth date and the number of weeks he or she was born premature below to start the screening. Please note that the information you enter into this website is secure and cannot be seen or accessed by anyone other than the program employees who have invited you to participate in this screening.

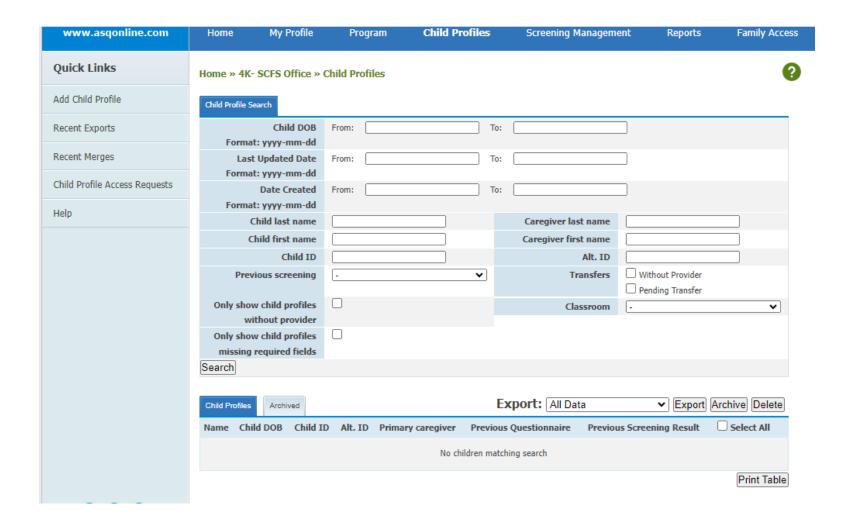
We look forward to your participation in ASQ-3!

Child Date of Birth* Format: yyyy-mm-dd

Or Email to Parents



Child Profile



What's next?

Step 1: Complete the FREE ASQ Pro Solutions Course at www.scinclusion.org

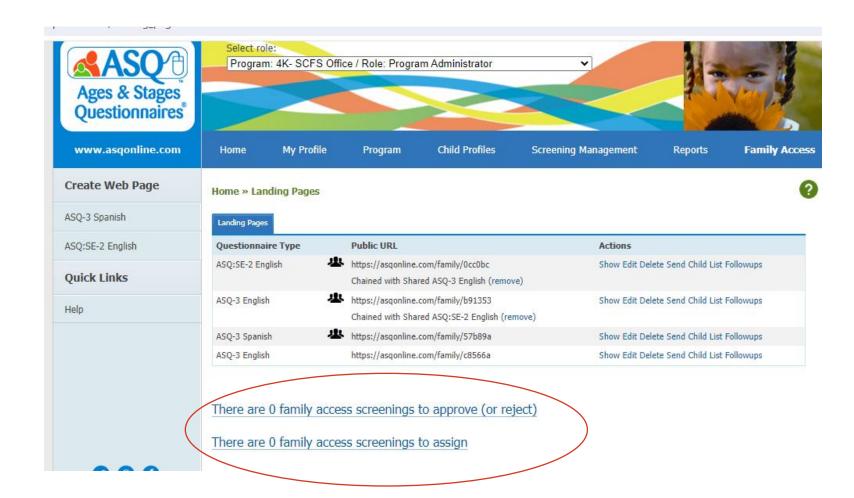
Step 2: Send 4K Coach the code from your ASQ-3 kit. Successfully log in. **Step 3:** Email link to a parent/caregiver:

- 1. Login
- 2. Family Access tab
- 3. Send email
- 4. Approve (or reject) screening.

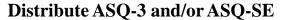
Step 4: Discuss results with family, director, and 4K Coach

Step 5: Referrals and/or Follow up as needed

Approve (or reject) Screening



First Step 4K ASQ Workflow Map



Teacher will send ASQ online link or print appropriate age questionnaire for caregiver.

Target completion date: Within 45 days of child's enrollment

Complete ASQ

Parent will complete questionnaire at least one week prior to target completion date.

Score ASQ

ASQ online will score results. Only one questionnaire per family. Once it is finalized you can NOT make changes.

Score below cutoff (in black) or parent concern

- Teacher discuss results with 4K Coach & the family
 - Referral to Help Me Grow
 - Appropriate follow up

Consult an Expert

Pediatrician, PEAR, SC Inclusion Collaborative, **Child Find**, DDSN, Healthy Learners, Family Connections

Monitoring Zone (gray)

- Discuss results with family within 1 week
- Teacher & Parent discuss targeted activities
 - Ask Coach for reccomendations

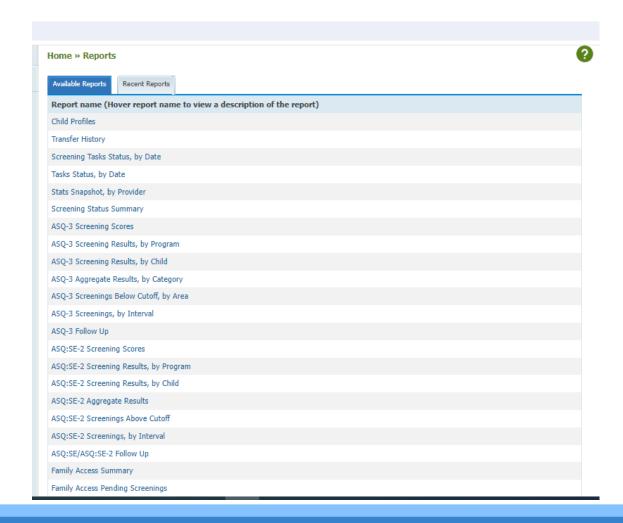
Safety Zone (white) Score well above cutoffs

Teacher discuss results with family share resources

No Referral

In classroom follow up

Reports





Prepare Before You Share

Before the meeting

- Follow up quickly
- Be timely. Review and score the completed ASQ-3 or ASQ:SE-2 questionnaire
- Consider cultural or language issues
- Depending on the family's home language, you may want to involve an
- interpreter. Also, determine which family members should be at the meeting; such as grandparents or cousins.
- Be mindful of confidentiality
- Suggest a private, comfortable place to meet, and tell the family that the child's results, and your discussion, will remain confidential.
- Refresh your skills
- It can be helpful to occasionally revisit ASQ training materials, especially if you have found parent meetings challenging, or if you haven't conducted one in a while



CHILD FIND SCREENING



Child Find is part of the Individuals with Disabilities Act (IDEA) that requires districts to locate, identify, and evaluate children ages 3 to 21 who may have disability.

WHO DO I CALL?

PRESCHOOL CHILDREN:
If you are aware of a
preschooler from 3 to 5
years of age who may
need special services,
please call (803) 691-3993
or (803) 691-4929 to

Why Should I Call?

Services are available to assist children with special needs. Call to schedule a screening appointment if you are concerned that a child may have a delay in one or more of the following areas of development:

- Cognitive Skills
- Communication Skills
- Daily Living Skills
- Motor Skills
- Vision
- Hearing

Parents, grandparents, teachers, and caregivers may make a referral. However, a parent or legal guardian must give written permission for screening to occur. There is no cost for screening, evaluation, or recommended services.

What Is a Screening?



NAEYC's Principles for Effective Family Engagement

- 1. Invite families to participate in decision making for their child
- 2. Engage families in two-way communication
- 3. Engage families in ways that are truly reciprocal
- 4. Provide learning activities for home
- 5. Invite families to participate in program-wide advocacy efforts
- 6. Implement a comprehensive system of family engagement



Resources

- Child Find (local school district)
- Activities from Teaching Strategies Family
- Ready Rosie Share!
- PEAR Network
- SC Inclusion Collaborative
- DDSN
- Healthy Learners
- SC First Steps Local County Partnership



Questions?



First Steps 4K at Precious One Learning Center, Florence



First Steps 4K at A & A Learning Center, West Columbia



First Steps 4K at A & A Learning Center, West Columbia



First Steps 4K at Hartman Hall Child Development Center, West Columbia

